

## **RABS2U THRU RABS10U**

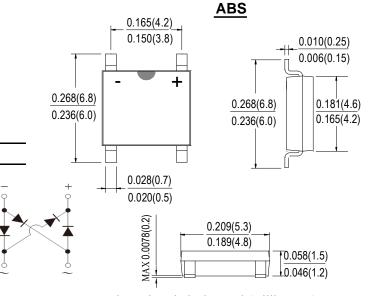
#### SINGLE PHASE 1.0AMP FAST GLASS PASSIVATED BRIDGE RECTIFIER

### **Features**

- · Glass passivated die construction
- · Low forward voltage drop
- High current capability
- · High surge current capability
- Designed for surface mount application
- Plastic material-UL flammability 94V-0

### **Mechanical Data**

- · Case: SOPA-4, molded plastic ABS
- Terminals: plated leads solderable per MIL-STD-202, Method 208
- · Polarity: as marked on case
- Mounting position: Any
- Marking: type number



Dimensions in inches and (millimeters)

### **Maximum Ratings and Electrical Characteristics**

Single Phase, half wave, 60Hz, resistive or inductive load.

For capacitive load, derate current by 20%.

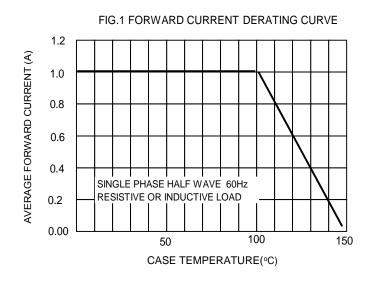
TYPE NUMBER	SYMBOL	RABS2U	RABS4U	RABS6U	RABS8U	RABS10U	UNITS
Peak Repetitive Reverse Voltage Working Peak Reverse Voltage DC Blocking Voltage	VRRM	200	400	600	800	1000	V
	VRWM						
	VDC						
RMS Reverse Voltage	VRMS	140	280	420	560	700	V
Average Rectified Output Current @Tc =100℃	IF(AV)	1.0					Α
Non-Repetitive Peak Forward Surge Current 8.3ms Single half sine-wave superimposed on rated load (JEDEC Method)	Іғѕм	35					Α
Rating for fusing (t<8.3ms)	l <sup>2</sup> t	5.084					A² s
Forward Voltage per element @IF=1.0A	VFM	1.3					V
Maximum Reverse Recovery Time (Note1)	Trr	150 250 500		00	ns		
Peak Reverse Current @TA =25 ℃ At Rated DC Blocking Voltage @TA =125 ℃	lr	5.0 200					uA
Typical Thermal Resistance per leg	RөJA	62.5					°C/W
	Rejl	25					
Operating and Storage Temperature Range	TJ,Tstg	-55to+150					$^{\circ}$

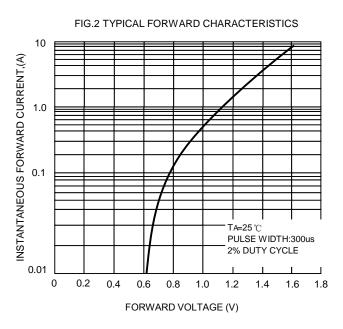
Note: 1.Reverse Recovery Test Conditions:IF=0.5A,IR=1.0A,IRR=0.25A.

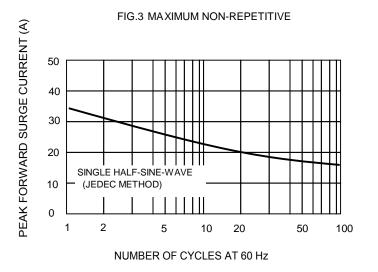
version:02 1 of 3 www.dyelec.com

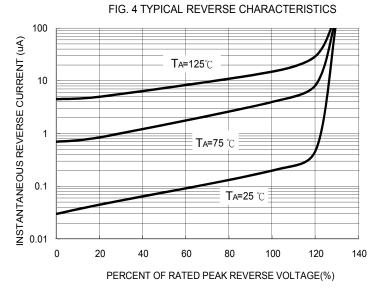


# **RABS2U THRU RABS10U**

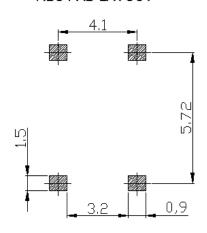








### ABS PAD LAYOUT





## RABS2U THRU RABS10U

## **Important Notice and Disclaimer**

- Reproducing and modifying information of the document is prohibited without permission from DIYI.
- DIYI reserves the right to make changes to this document and its products and specifications at any time without notice. Customers should obtain and confirm the latest product information and specifications before final design, purchase or use.
- DIYI disclaims any and all liability arising out of the application or use of any product including damages incidentally and consequentially occurred.
- DIYI does not assume any and all implied warranties, including warranties of fitness for particular purpose, non-infringement and merchantability.
- Applications shown on the herein document are examples of standard use and operation. Customers are responsible in comprehending the suitable use in particular applications.
  - DIYI makes no representation or warranty that such applications will be suitable for the specified use without further testing or modification.
- The products shown herein are not designed and authorized for equipments requiring high level of reliability or relating to human life and for any applications concerning life-saving or life-sustaining, such as medical instruments, transportation equipment, aerospace machinery et cetera. Customers using or selling these products for use in such applications do so at their own risk and agree to fully indemnify DIYI for any damages resulting from such improper use or sale.
- Since DIYI uses lot number as the tracking base, please provide the lot number for tracking when complaining.

version:02 3 of 3 www.dyelec.com